

### J D College of Engineering & Management, Nagpur

An Autonomous Institute



Student Satisfaction Survey Report 2018-19

# Education to Eternity

### JAIDEV EDUCATION SOCIETY'S J D COLLEGE OF ENGINEERING AND MANAGEMENT KATOL ROAD, NAGPUR

Website: www.jdcoem.ac.in E-mail: info@jdcoem.ac.in
(An Institute, with NAAC "A" Grade)
Affiliated to DBATU, RTMNU



M(3) (0) (2) W.

EXCOMESSION.

To be a center of excellence imparting professional education satisfying societal and global needs.

- Transforming students into lifelong learners through, quality teaching, training and exposure to concurrent technologies.
- Fostering conducive atmosphere for research and development through well-equipped laboratories and qualified personnel in collaboration with global organizations.

#### Academic Year 2018-19

Submitted to:

Dr. S. V. Sonekar Principal, JDCOEM, Nagpur

• Online Survey conducted during: 14-12-2019 to 19-12-2019

• Total number of respondents: **796** 

Statistics of survey -

Sr. No	Question	Responses					
1	How far you are satisfied with the curriculum delivery at the institute?	Very Satisfied - 10.1%	Satisfied - 60.6%	Partially Satisfied – 22.9%	Not Satisfied – 6.4%	-	-
2	Are you satisfied with the academic modules conducted by the institute?	Very Satisfied - 8.4 %	Satisfied – <b>58.5%</b>	Partially Satisfied – 25.9%	Not Satisfied – 7.2%	-	-
3	Do you think that syllabus coverage is satisfactory?	Very Satisfied -7%	Satisfied – <b>48.1%</b>	Partially Satisfied – 27.1%	Not Satisfied – 17.8%	-	-
4	Are the teachers satisfactorily prepared for the class?	Very Satisfied - 45%	Satisfied - 52%	Partially Satisfied – 2%	Not Satisfied – 1%	-	-
5	Were you explained the course outcome, programme outcome at the time of the commencement of the semester?	Yes – <b>78.3%</b>	No – 21.7%	-	-	-	-
6	What are the teaching aids used by the teacher in the classroom?	Chalk & talk – <b>42.1%</b>	Powerpoint - 9.3%	Smartphone - 1.5%	Videos- 0.7%	Combination of all - 46.4%	-
7	What are the various activities conducted during class to explain the particular topic/concept?	Survey – 5%	Role plays - 2.3%	Knowledge sessions – 15.7%	Presentation  - 34.3%  Principal  A description of the principal state of the principal sta	Group activities-27.4%	Any other - 15.3%

8	Was your assignment/test performance discussed with you?	Every time - 30.8%	Usually – <b>25.8%</b>	Sometime – 28%	Rarely – <b>9.3%</b>	Never – <b>6.1%</b>	-
9	Have you been given opportunities for internships, field visits?	Regularly - 35%	Often – <b>11.8%</b>	Sometimes – 32.5%	Rarely – <b>11.9%</b>	Never – <b>8.8%</b>	-
10	Are you given time to contact your teacher guardian in person?	Regularly – <b>43.8%</b>	Often – 18.3%	Sometimes - 28%	Rarely – <b>7%</b>	Never – 3%	-
11	Do you have access to the Wellness Centre and the other support facilities of the college?	Regularly – <b>29.5%</b>	Often – <b>19.3%</b>	Sometimes – 29.9%	Rarely – <b>12.7%</b>	Never – <b>8.5%</b>	-
12	Have your teacher guardian contacted your parents?	Regularly – <b>24.5%</b>	Often – 17.8%	Sometimes – 36.2%	Rarely – <b>11.1%</b>	Never – <b>10.4%</b>	-
13	How frequently you are engaged in Sports, Dance, Drama, Music activities?	Regularly – <b>26.1%</b>	Often – 15.2%	Sometimes - 34.5%	Rarely – <b>15.2%</b>	Never – <b>8.9%</b>	-
14	Are you satisfied with the training and placement initiatives of the college?	Very Satisfied - 13.7%	Satisfied – <b>50.6%</b>	Partially Satisfied – 25.5%	Not Satisfied – 10.2%	-	-
15	Are you given training in soft skills, aptitude, group discussion etc?	Regularly - 34.8%	Often - 22.5 %	Sometimes – 29.5%	Rarely – <b>9.8%</b>	Never – <b>3.4%</b>	-
16	Are you encouraged to take part in extra curricular activities?	Regularly - 35 %	Often - 15%	Sometimes – 33.7%	Rarely – <b>9.5%</b>	Never – <b>6.8%</b>	-
17	Are you encouraged to take online certifications (NPTEL) for Life long learning?	Regularly - 50%	Often – 18.6%	Sometimes – 21.1%	Rarely - 6%	Never – <b>4.3%</b>	-
18	How frequently you meet the class teacher?	Regularly - 51.5 %	Often – 19.5%	Sometimes – 22.1%	Rarely - 5%	Never – <b>1.9%</b>	-
19	Are you satisfied with the cleanliness and ambience of the college?	Very Satisfied - 41.5%	Satisfied – <b>46.9%</b>	Partially Satisfied – 8.9%	Not Satisfied – 2.7%	-	-
20	Are your complaints and grievances handled	Regularly – <b>20.5%</b>	Often – 21.7%	Sometimes – 37.2%	Rarely – <b>9.4%</b>	Never – Principal 11.2% Principal Included Astro Rose Resident Apapur-4153	gener

	properly?						
21	All said and done	Very	Satisfied -	Partially	Not	-	-
	how far you are	Satisfied	56%	Satisfied –	Satisfied –		
	satisfied with	_		21.1%	6.2%		
	overall college as	16.7%					
	an institution?						

AVERAGE SATISFACTION PERCENTAGE - 89.66%

#### **Suggestions received:**

• Provide more information and guidance about competitive exams and opportunities.

#### **Complements received:**

• Use of ICT tools is increased in classroom teaching and learning process.

#### **Submitted by:**

Dr. Ujwala S. Dange IQAC

Principal
College of Engineering & Hanageme

### Student Satisfaction Survey 2018-19

796 responses

#### JBE/JBTECH ID:

796 responses

Principal

O. Cologe of Engineering & Hanagemen
Khandela, Kotol Rend



Principal

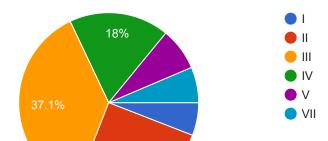
D. Coltege of Inferior & Managemen Emandedia, Natural Renal Control (Management)

#### Year

796 responses

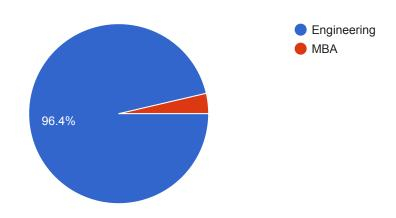
**OTHER (625)** 





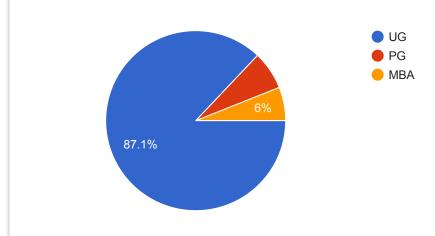
#### Program:

796 responses



### If Engineering/ MBA:

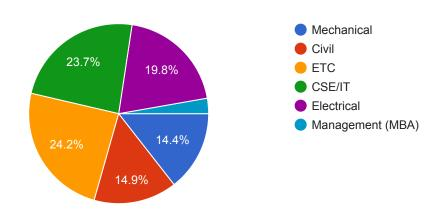
796 responses



Principal . O. College of Engineering & Hanagemen Khandala. Katol Rend Nagour-491503

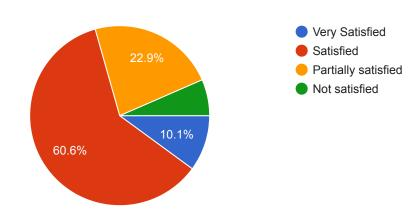
#### Branch:

796 responses



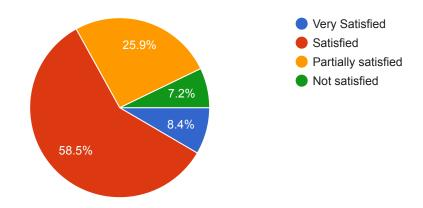
## 1. How far you are satisfied with the curriculum delivery at the institute?

796 responses



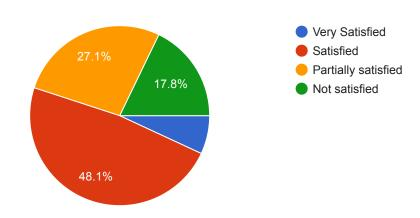
### 2. Are you satisfied with the academic modules conducted by the institute?





### 3. Do you think that syllabus coverage is satisfactory?

796 responses

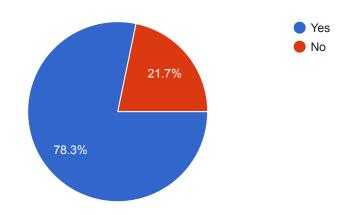


#### 4. Are the teachers satisfactorily prepared for the class?

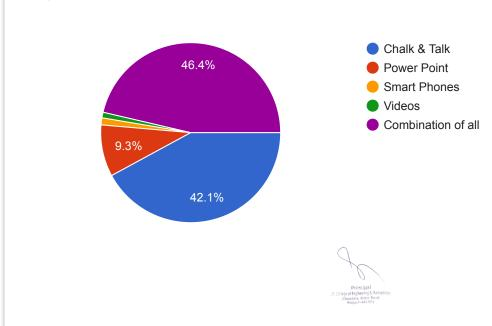


## 5. Were you explained the course outcome, programme outcome at the time of the commencement of the semester?

796 responses

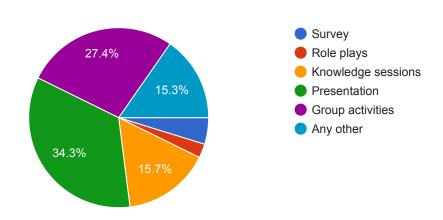


### 6. What are the teaching aids used by the teacher in the classroom?



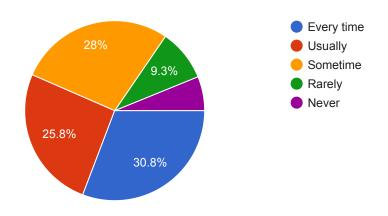
### 7. What are the various activities conducted during class to explain the particular topic/concept?

796 responses



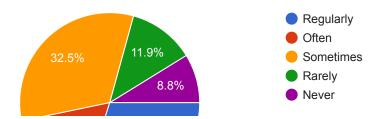
#### 8. Was your assignment/test performance discussed with you?

796 responses



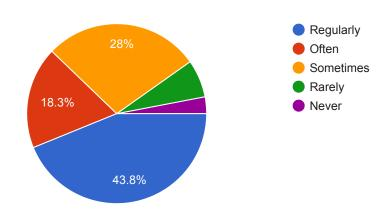
#### 9. Have you been given opportunities for internships, field visits?



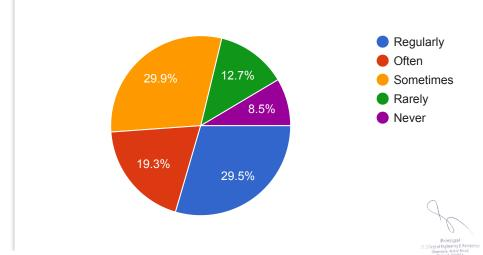


## 10. Are you given time to contact your teacher guardian in person?

796 responses

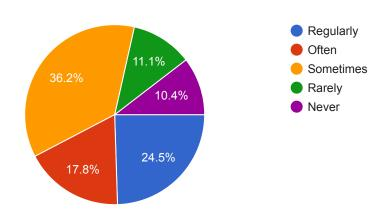


## 11. Do you have access to the Wellness Centre and the other support facilities of the college?



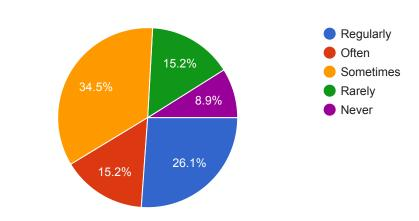
#### 12. Have your teacher guardian contacted your parents?

796 responses

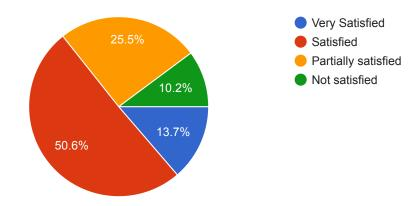


### 13. How frequently you are engaged in Sports, Dance, Drama, Music activities?

796 responses

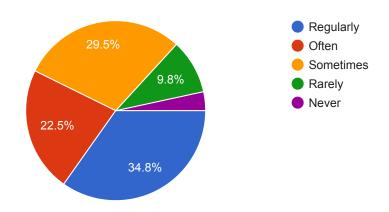


## 14. Are you satisfied with the training and placement initiatives of the college?



### 15. Are you given training in soft skills, aptitude, group discussion etc?

796 responses



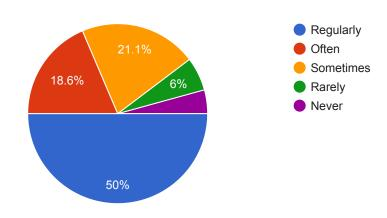
#### 16. Are you encouraged to take part in extra curricular activities?



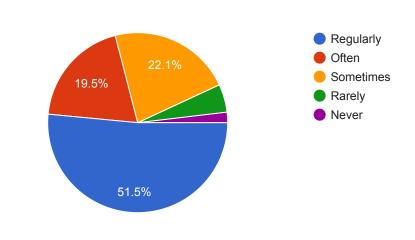


## 17. Are you encouraged to take online certifications (NPTEL) for Life long learning?

796 responses

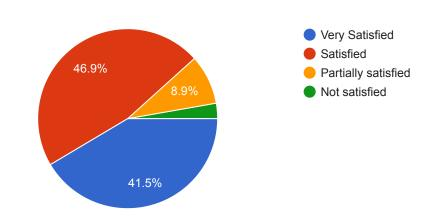


#### 18. How frequently you meet the class teacher?



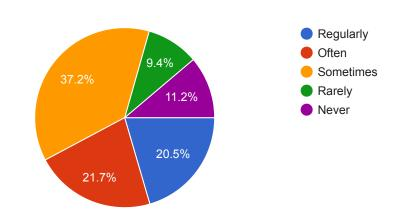
## 19. Are you satisfied with the cleanliness and ambience of the college?

796 responses



#### 20. Are your complaints and grievances handled properly?

796 responses



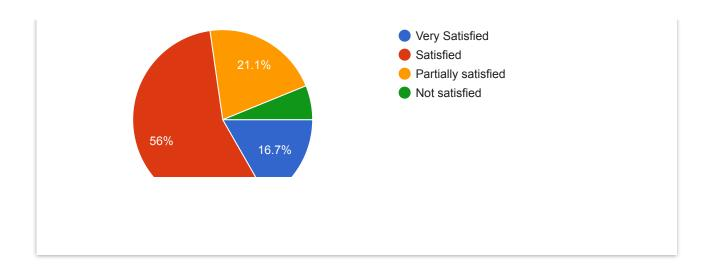
### 21. All said and done how far you are satisfied with overall college as an institution?

796 responses

Principal

O College of Ingineering & Handgenen
Khandala, Katol Road

What Hat 150



This content is neither created nor endorsed by Google. Report Abuse - Terms of Service - Privacy Policy

Google Forms

Principal

D. College of Engineering & Management
Khandala, Katol Road
Nagpur-441501